BarbieBasics

Free Knit patterns 2011

In Patons Astra or any sport weight yarn

Do not post my patterns anywhere without my permission Do not copy or sell patterns for personal gain.

Copyright[®] Barbiebasics (Lynne Sears)

http://barbiebasics.tripod.com/
Email barbiebasics@hotmail.ca

These FREE patterns are not for resale/sale

They are copyright to Barbiebasics

Lynne Sears

Anyone who tries to sell these are breaking the law.

You are not to benefit financially from my patterns.

Photocopying any patterns created by others to sell is against the law. Retyping of any pattern created by others to sell is against the law.

You may sell the finished product without my permission.

3 Summer Dresses



Patons Astra yarn 2 3/4 needles

Summer dress (Yellow eyelet pattern)

Cast on 26sts.

row 1: K1,P1 for 1 row.

row 2: Purl across.

row 3: K1, (yo, k2tog) rep across.

row 4: Purl across.

row 5: K6, cast off 4 sts, K8, cast off 4sts, K4

row 6: P5, cast on 4sts, P8, cast on 4sts, P5

row 7-12: Work in st st for 6 rows.

row 13: (k1, k2tog,) rep across ending k2 (18sts)

row 14: Purl across

row 15-16: st,st for 2 rows.

row 17: (k1, inc 1 stitch in next stitch,) rep across (27sts)

row 18: Purl across.

row 19: inc 1 st in every st across to last stitch, (54sts)

row 20: Purl across.

row 21-44: Work in st st for 24 rows.

row 45: K1,(yo, k2tog,) rep across, ending yo, k1

row 46: purl across

row 47-50: k for 4 rows.

Cast off.

Sew up back seam up to waist, attach snap or velcro to top to fasten.

Blue Double eyelet (work after row 44) not shown

row 45: (K2, K2tog, yo, K1, yo, k2tog) rep across.

row 46: Purl across.

row 47: (K2, K2tog, yo, K1, yo, k2tog) rep across.

row 48: Purl across.

row 49-52: k for 4 rows

Cast off

Sew up seam.

Sew up back seam up to waist, attach snap or velcro to top to fasten.

Beret



Patons Astra yarn 2 3/4 needles

Cast on 24sts.

row 1-2: k1,p2 rib for 2 rows.

row 3-4: Work in st st for 2 rows.

row 5: Inc 1st in each st across.

row 6: Purl across.

row 7: Inc 1st in each st across.

row 8: Purl across.

row 9: k2 tog across.

row 10: Purl across.

row 11: k2 tog across.

Cut thread

Pass thread through remaining sts, tie up and sew up seam.

Bell bottom pants



Patons astra yarn 2 3/4 needles

Cast on 24sts.

row 1-2: k1,p1, rib for 2 rows.

row 3: Inc 6sts evenly across next row. (30sts)

row 4-12: Work in st,st for 9 rows.

Divide for legs

row 13-27: st,st on 15 stitches for 20 rows

row 28: Inc 1st in every 5th st across.

row 29-33: Work in st,st for 5 rows.

row 34: Inc 1st in every 5th st across.

row $\overline{35}$ -39: Work in st,st for 5 rows.

row 40: Inc 1st in every 5th st across.

row 41-45: Work in st,st for 5 more rows.

Cast off.

Work other 15sts the same.

Sew up back seam.

Sew inside leg seams.

Cargo pants



Patons Astra yarn 2 3/4 needles

Cast on 24sts.

row 1-2: k1,p1, rib for 2 rows.

row 3: Inc 6sts evenly across next row. (30sts)

row 4-12: Work in st,st for 9 rows.

Divide for legs

row 13-45: st,st on 15 stitches for 38 rows

Cast off.

Work other 15sts the same.

Sew up back seam.

Sew inside leg seams.

Pockets (make 2)

Cast on 6sts.

row 1-2: K1, P1 rib for 2 rows.

row 3-8: St,st for 6 rows.

Cast off.

Sew on to rear seat of pants.

Leg Pockets (make 2)

Cast on 8 sts

row 1-2: K1,P1 rib for 2 rows.

row 3-10: st,st for 8 rows.

Cast off.

Sew onto side of pant leg at the knee area.

Fitted mini dress



Patons Astra yarn 2 3/4 needles

Cast on 26sts.

row 1: K1,P1 for 1 row.

row 2: K6, cast off 4 sts, K8, cast off 4sts, K4

row 3: P5, cast on 4sts, P8, cast on 4sts, P5

row 4-9: Work in st st for 6 rows..

row 8: (k1, k2tog,) rep across ending k2 (18sts)

row 9: Purl across

row 10-13: st,st for 4 rows

row 14: (k1, inc 1 stitch in next stitch,) rep across (27sts)

row15: purl across

row 16-41: st,st for 26 rows.

row 42-45: k for 4 rows

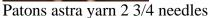
Cast off.

Sew up back seam up to waist, attach snaps or velcro tot op to fasten

Jumpsuit







Cast on 26sts.

row 1: K1,P1 for 1 row.

row 2: K6, cast off 4 sts, K8, cast off 4sts, K4

row 3: P5, cast on 4sts, P8, cast on 4sts, P5

row 4-9: Work in st st for 6 rows..

row 8: (k1, k2tog,) rep across ending k2 (18sts)

row 9: Purl across

row 10-13: st,st for 4 rows

row 14: inc 1 stitch in every stitch across (36sts)

Divide for legs

row 15-51: st,st on 18 stitches for 38 rows

Cast off.

Work other 18sts the same.

Sew inside leg seams

Sew up back seam up to waist, attach snap or velcro to top to fasten

Pleated look dress



Patons astra yarn 2 3/4 needles

Cast on 26sts.

row 1: K1,P1 for 1 row.

row 2: K6, cast off 4 sts, K8, cast off 4sts, K4

row 3: P5, cast on 4sts, P8, cast on 4sts, P5

row 4-9: Work in st st for 6 rows..

row 8: (k1, k2tog,) rep across ending k2 (18sts)

row 9: Purl across

row 10-13: st,st for 4 rows

row 14: inc 1 stitch in every stitch across to last stitch, k1 (35sts)

row 15: Purl across.

row 16: k3, p2, across.

row 17: k2, p3, across.

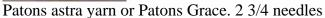
Repeat these 2 rows until dress is desired length

Cast off

Sew up seams back seam up to waist, attach snap or velcro to fasten

Overalls





row 1-2: k1,p1, rib for 2 rows.

row 3: Inc 6sts evenly across next row. (30sts)

row 4-11: Work in st,st for 8 rows.

Divide for legs

row 12-44: st,st on 15 stitches for 38 rows

Cast off.

Work other 15sts the same.

Sew up back seam.

Sew inside leg seams

Bib

Pick up and knit 10sts along waist front.

Work last 2 sts and first 2 sts of every row in knit

Work other sts in stocking stitch.

Work for 10 rows

Work 2 rows in knit

Cast off.

Straps (make2)

Cast on 28sts

k across, Cast off

Attach each strap to each side on the back of the shorts.

Attach the straps to the top off the bib on the front.

Sew buttons on bib.

Open back summer dress



Patons Astra yarn 3 3/4 needles

Cast on 36sts.

row 1-2: Work in seed st for 2 rows.

row 3: K1, yo, k2tog,* K4, yo, k2tog. rep from * across. ending k3

row 4: Purl across.

row 5: K2, yo, k2tog,* K4, yo, k2tog. rep from * across. ending k2

row 6: Purl across.

row 7: K3, yo, k2tog, *K4, yo, k2tog, rep from * across, ending k1

row 8: Purl across.

row 9: K4, yo, k2tog, *K4, yo, k2tog. rep from * across

row 9: purl across

row 11-12: Work in seed st for next 2 rows.

row 13: Work in st,st for 14 rows.

row 14: (k1, k2tog,) rep across (24sts)

row 15: Purl across.

 $\overline{16-19}$: Work in st st for 4 rows.

row 20-21: Cast off 5sts at beginning of next 2 rows.

row 22-28: K2tog at beginning of next and every alt row 4 times. (6sts).

row 29: Purl across.

row 30: K2tog, k to last 2sts, k2tog

Cast off.

Ch 20 for tie straps. Attach straps to dress.

Sew up seam.

Purple sweater set (3 pieces)



Patons astra 2 3/4mm needles and 3mm double pointed needles

Sweater

front

Cast on 20sts.

row 1-3: Work in K1, P1 rib for 3 rows.

row 4: Purl across.

Work next 8 rows as below each letter represents a stitch

B P B P ...rep across..... B=black

B B B B. .rep acrossP=purple

 $\boldsymbol{B}\;\boldsymbol{P}\;\boldsymbol{B}\;\boldsymbol{P}\;...rep\;across\;......W=white$

PPPPrep across

PWPW .rep across

BPBP ...rep across

BBBB..rep across

BPBP ...rep across

row 13-36: Work in st,st for 26 rows

Cast off.

Back

Work same as for front

Sleeves (make 2)

Cast on 12sts.

row 1-3: Work in K1,P1 rib for 3 rows.

row 4: Purl accross.

row 5-10: Work in st,st for 6 rows.

row 11: Inc 1st each end of next row.

row 12: Purl across.

row 13-16: Work in st,st for 4 rows.

row 17: Inc 1st each end of next row.

row 18: Purl across.

row 19-22: Work in st,st for 4 rows,

Cast off loosely.

Sew up side seams and sleeve seams.

Attach sleeves to body.

Neck

Pick up and knit 30sts on circular needles around neck edge.

Work in rib, K1,P1 for 1 1/4 inches.

Cast off loosely.

Skirt

Cast on 24sts.

row 1-4: K1,P1 rib for 4 rows.

row 5: Inc 1 st in every 2nd st across.

row 6: Purl.

row 7-14: st,st for 8 rows.

row 15: work as for graph for sweater.

row 16-17: St,st 2 rows.

Cast off.

Jacket

Cast on 40sts.

row 1-2: work 2 rows in seed st.

Keep working in seed st on 2 sts each end of every row, st,st on rest of sts.

Work for 1 1/2 inches or desired length.

Armhole shaping

next: Work 12 sts, Cast off 1 st, work 18 sts.Cast off 1 st, work 9 sts.

Work on first 10sts, Place other sts on holder.

next: K2 tog, K4, K2tog, seed st for 2 sts.

next: Seed st 2 sts, Purl across.

next: K2tog, K2 K2tog, seed st 2 sts.

next: Seed st 2sts, Purl across.

next: K2tog, twice, seed st 2 sts.

next: Seed st 2 sts, Purl across.

Cast off.

Work other side to correspond.

Back

Working on centre 18sts, purl across.

next: K2tog, Knit across, K2tog.

next: Purl across.

next: K2tog at beginning and end of row.

next: Purl across.

next: K2tog at beg and end of row.

next: Purl across.

Cast off.

Sleeves

Cast on 12sts.

K1,P1 for 4 rows.

St,st for 8 rows.

Cast on 1 st each end of next row.

Work in st,st for 5 rows.

Cast on 1st each side of next row.

st,st until piece measures 2 inches.

row1: Dec 1st each end of row.

row2: Purl across.

Rep rows 1 and 2, 3 more times.

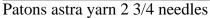
Cast off.

Sew up seams

Attach sleeves to body.

Plain Bridal Gown





Cast on 26sts.

row 1: K1,P1 for 1 row.

row 2: K6, cast off 4 sts, K8, cast off 4sts, K4

row 3: P5, cast on 4sts, P8, cast on 4sts, P5

row 4-9: Work in st st for 6 rows..

row 8: (k1, k2tog,) rep across ending k2 (18sts)

row 9: Purl across

row 10-13: st,st for 4 rows

row 14: inc 1 stitch in every stitch across to last stitch, k1 (51sts)

row 18: Purl across.

row 19-24: work in st,st for 6 rows.

row 25: (k3, inc 1st in next st.) rep across. ending k3 (63sts)

row 26: Purl across.

row 27-32: Work in st,st for 6 rows.

row 33: (K5, inc 1st in next st.) rep across. ending k3 (75sts)

row 34: Purl across.

Work in st st until desired length.

next: k for 4 rows

Cast off.

Sew up seam.

Mini Skirt



Baby yarn or Patons Grace. 2 3/4 needles

Cast on 24 sts.
Work in K1,P1 rib for 4 rows.
Inc 1st in every second st across to 34 sts.
Work in st st until piece measure 2 3/4 inches or until desired length

Copyright© Barbiebasics (Lynne Sears)

Short jacket



Patons astra 2 3/4 needles
I made this jacket using seed st pattern..

Seed stitch pattern

row1: K1,P1 across.

row2: Purl across.

row3: P1, K1 across.

row4: Purl across.

Cast on 34sts.

Work rows 1 to 4, 4 times.

Armhole shaping.

row 19: p2tog, work 7sts turn

row 20: Purl across.

row 21: p2tog, work 6sts

row 22: Purl across.

row 23: p2tog, work 5 sts

row 24: Purl across.

Cast off.

Work other 9sts to correspond reversing shaping.

Back

row 26: work across 16sts

row 27: Purl across.

Rep rows 26 and 27, 2 times

Cast off

Sew up 6sts from fronts to 6sts from back for shoulder seams

Sleeves continue using seed st patttern.

Cast on 12sts.

row 1-20: Work in pattern for 20 rows.

row 21: inc 1st each end of next row.

row 22-30: Work in pattern for 9 rows.

Cast off.

Sew up seams.

Attach sleeves to body.

Summer skirt and top



Worked in Patons astra. 2 3/4 needles

Skirt

Cast on 24sts.

row 1-4: k1,p1 for 4 rows.

row 5: Inc 1st in every st across.

row 6: Purl across.

row 7-14: st,st for 10 rows.

row 15: Inc 1st in every st across.

row 16: purl across.

row 17-29: st,st for 13 rows.

row 30-33: k for 4 rows

Cast off.

Sew up seam.

Top

Cast on 16sts

<u>row 1:</u> K1,P1 across.

row 2-11: st,st for 10 rows

row 12-13: Cast on 6sts at beginning of next 2 rows.

row 14-19: st,st for 6 rows

<u>row 20:</u> K11, cast off 8sts, K9.

<u>row 21:</u> P10, cast on 8 sts, P10.

<u>row 22-27:</u> st,st for 6 rows

row 28-29: Cast off 6 sts at beginning of next 2 rows.

row 30-39: Work even for 10 rows

<u>row 40:</u> K1, P1 across.

Tulip skirt and top



Patons astra yarn 2 3/4 needles

Skirt

Cast on 25 sts.

row 1-4: K1,P1 for 4 rows. need 48sts

row 5-8: st,st for 4 rows

row 9: inc 1 stitch in every 4th stitch across

row 10: p across

row 11-14: st,st for 4 rows

row 15: inc 1 stitch in every 3rd stitch across (41sts)

row 16: p across

row 17-20: st,st for 4 rows

row 21: inc 7sts evenly across

row 22: p across

row 23: K5, *P2, K10, rep from * across. ending k5

row 24: Purl across.

row 25: K4, *P4, K8, rep from * across. ending k4

row 26: Purl across.

row 27: K3, *P6, K6, rep from * across. ending k3

row 28: Purl across.

row 29: K2, P8, K4, rep from * across.ending p8, k2

row 30: Purl across.

row 31: K1, * P10, K2, rep from * across. ending p10, k1

row 32: Purl across.

row 33: sl 1, K1, psso, P8, K2tog, turn.

Leave remaining sts on holder.

row 34: Purl across.

row 35: sl 1, K1, psso, P6, K2tog, turn.

row 36: Purl across.

<u>row 37:</u> sl 1, K1, psso, P4, K2tog, turn.

row 38: Purl across.

row 39: sl 1, K1, psso, P2, K2tog,

row 40: purl across.

row 41: sl 1, K1, psso, K2tog.

row 42: K2 tog, tie off.

Work other sets of 12 sts the same to form 4 points (rows 1 - 6)

Sew up back seam.

Top

Cast on 25sts.

<u>row 1:</u> K1, P1, across.

row 2: Purl across.

row 3-6: Work in st,st for 4 rows.

Armhole shaping

Row 7: K6, cast off 4sts, K7, Cast off 4 sts, K4

Row 8: P5, cast on 4sts, P7, cast on 4sts, P5

row 9-14: st,st for 6 rows..

row 15-18: k1, p1 for 4 rows.

Cast off.

Sew up seam, or attach velcro or snaps

Valentine's dress





Patons astra yarn 2 3/4 needles

In red, Cast on 26sts.

row 1: K1,P1 for 1 row.

In white

row 2: K6, cast off 4 sts, K8, cast off 4sts, K4

row 3: P5, cast on 4sts, P8, cast on 4sts, P5

row 4-9: Work in st st for 6 rows..

row 8: (k1, k2tog,) rep across ending k2 (18sts)

row 9: Purl across

row 10-11: st,st for 2 rows

In red

row 12-13: st,st for 2 rows

In white.

row 14: inc 1 stitch in every stitch across to last stitch (52sts)

row 15: Purl across


row 16-36: Work in st,st for 20 rows.

row 37: Purl one row using red.

row 38: purl using white.

row 39-40: st,st for 2 rows using white.

Then work following chart. working k rows from right to left and purl rows from left to right



row 48-49: st,st 2 rows in white.

row 50: Purl using red.

Cast off in white.

Sew up seam up to waist, attach velcro or snap to fasten

Skating outfit



2 3/4 needles...... Patons astra yarn

Cast on 16sts

row 1: k1,p1 for 1 row.

row 2: p across.

row 3: inc 1 stitch in every 2nd stitch across. (24sts)

row 4: p across.

row 5: inc 6 sts evenly across row.

row 6: p across.

row 7-8: work 2 more rows even in st,st.

Armhole shaping

row 9: K7, cast off 4 sts, K10, cast off 4sts, K5

row 10: P6, cast on 4sts, P10, cast on 4sts, P6

row 11-18: Work in st st for 8 rows.

Bodice shaping

row 19: (k1, k2tog,) rep across

row 20: Purl across.

<u>row 21-22:</u> Work in st st for 2 rows

row 23: inc 1 st in every st across.

row 24: p across.

row 25: inc 1 st in every st across.

row 26: p across

row 27: work even for 1 1/4 inches.

 $\overline{\mathbf{next} : \mathbf{k}}$ for 2 rows

Cast off.

Sew up back seam leaving top 1 inch open. Attach velcro to fasten.

Sleeves (make2)

Cast on 10 sts

row 1-2: k1,p1 for 2 rows.

row 3-10: work in st st for 8 rows

row 11: Inc 1 st each end of next row.

row 12: Work even until sleeve measures 2 3/4 inches.

Cast off.

Sew up sleeve seam.

Attach to body.

Panties

Cast o 14sts.

row 1-2: k1,p1 for 2 rows.

row 3: k2tog each end of row

row 4: p across.

rep rows 3 and 4, 3 times

row 11-16: Work even for 6 rows.

row 17-22: inc 1st each end of row on every alternate row until

14sts remain.

row 23-24: k1,p1 for 2 rows.

Cast off.

sew up side seams

Fur jacket



Bernat boa for body and Patons Grace for ribbing 3 1/4 needles

Using Patons grace

Cast on 20sts.

row 1-4: Work in K1,P1 rib for 4 rows.

Change to Bernat boa.

Work in garter st for 2 inches.

Continue in garter st., Work 8 sts, cast off 6 sts, work 6 sts,

Working on first 7sts, work even for 2 rows.

Work across row, cast on 3 sts at end of row.

Leave remaining sts on holder.

work even for 2 inches.

change to Patons Grace Rib for 4 rows.

Cast off.

Work other 7 sts, the same, with 3 cast on sts at neck edge.

With Patons Grace Pick up and rib 15st up each front edge.

Work in rib for 1 row. cast off.

Collar

With Patons Grace, Pick up and work 23sts across back, shoulders.

Work in rib for 4 rows. Cast off.

Sleeves (make 2)

With Patons Grace, Cast on 12sts.

Rib for 4 rows.

Work 4 rows in st,st.

Inc 1st each end of row.

st,st for 5 rows.

Inc 1st each end of row.

st,st for 5 rows.

Cast off.

Attach sleeves to jacket.

Sew up side and sleeve seams.

Attach snaps or buttons if desired

Strapless evening gown



Patons astra 2 3/4 needles

Cast on 26sts.

row 1: K1,P1 across.

row 2: purl across.

row 3-8: St,st for 6 rows.

Bodice shaping.

row 9: (k1, k2tog,) rep across ending k2 (18sts)

row 10: Purl across.

row 11-16: Work in st,st for 6 rows.

row 17: inc 1st in every 2nd st across.

row 18: Purl

row 19-58: Work in st,st for 40 rows

row 59: K1, P1, K1, in each st across (inceasing 2sts in each st across).

row 60: Purl across.

row 61: K3, P3, across.

row 62: P3,K3 across

Rep rows 59 and 60, 7 times

Cast off

Sew up seams.

Knit ruffle evening gown



2 3/4 needles...metric.(2 US)...(12 UK).... patons astra

In light blue.

Cast on 12sts.

row 1-2: Knit for 2 rows.

row 3: (k2, yf,) rep across.

row 4: P across.

Rep rows 3 and 4, 2 more times.

Armholes

row 9: k8, cast off 5sts, k13, cast off 5sts, k6.

row 10: p7, cast on 2sts, p13, cast on 2sts, p6.

row 11-16: Work even in st,st for 6 rows.

Bodice shaping.

row 17: (k1, k2tog,) rep across ending k2 (18sts)

row 18: p across.

row 19-24: Work 6 rows in st,st.

row 25: inc in every 2nd st across.

row 26: p across.

row 27-54: Work even for 28 rows

row 55-56: p 2 rows.

row 57-60: Work even in st,st for 4 rows.

row 61-62: p 2 rows.

row 63-66: Work even in st,st for 4 rows.

row 67-68: p2 rows.

row 69-72: Work even in st,st for 4 rows.

row 73-74: p 2 rows.

row 75-76: Work 2 more rows in st,st.

Cast off.

Ruffles

In Dk blue

pick up and k each loop of purl row.

Inc 1st in every st across.

Work in st,st for 3/4 inch.

Purl 1 rows.

Cast off.

Work other 3 ridges the same.

Sew up back seam leaving open from waist up.

Sew ruffles edges together.

Sew up back seams up to waist, attach snaps or velcro to fasten

Knit mini dress and jacket



2 3/4 mm needles.....Patons astra yarn

Dress

In white.

Cast on 26sts.

row 1: k1,p1 across.

row 2: purl across.

Armhole shaping

row 3: K6, cast off 4 sts, K8, cast off 4sts, K4

row 4: P5, cast on 4sts, P8, cast on 4sts, P5

row 5-12: Work in st st for 8 rows.

Bodice shaping

row 13: (k1, k2tog,) rep across ending k2 (18sts)

row 14: Purl across.

row 15-18: Work even for 4 rows.

row 19: Inc 1st in every 2nd st across.

row 20: Purl across.

row 21-38: Work even in st,st for 18 rows

Change to peach

row 39-46: Work in st,st for 8 rows

<u>row 47-50:</u> k for 4 rows

Cast off.

Sew up back seam.

Belt

Using silver thread and size 0 hook, loosely ch 34. Tie off. Attach to dress where color changes.

Jacket (in peach)

Cast on 32sts.

row 1-2: (k2,p2,) for 2 rows

row 3-4: (p2, k2,) for 2 rows

Rep rows 1 to 4, throughout

row 5-29: rep rows 1 to 4, 6 times

Divide for armholes

row 30-37: Work first 8sts in pattern for 8 rows.

Cast off

Back

Attach yarn

Work across 16sts for 8 rows

Cast off.

Other front

Join yarn

Work across 8sts for 8 rows

Cast off

Sew up 4sts from backs to 4sts from fronts for shoulder seams.

Sleeves (make 2)

Work in same pattern as body

Cast on 12sts.

row 1-8: Work in pattern for 8 rows.

row 9: Cast on 1st each end of next row.

row 10-26: Work in pattern for 17 more rows

Cast off.

Sew up seams.

Attach sleeves to body

Lace trim dress





In white

Cast on 26sts.

row 1: k1,p1 across.

row 2: purl across.

Armhole shaping

row 3: K6, cast off 4 sts, K8, cast off 4sts, K4

row 4: P5, cast on 4sts, P8, cast on 4sts, P5.

row 5-10: Work in st,st for 6 rows.

row 11: (k1, k2tog,) rep across ending k2

row 12: p across.

In red

row 13-16: st, st for 4 rows.

Change to white.

row 17: Inc 1st in every st across.

row 18: P across.

row 19: Inc 1st in every 2nd st across.

row 20: Work in st,st for 5 rows.

row 21: (k1 stitch in red, k1 stitch in white)....rep across.

row 22: k across in white.

row 23-49: Work in st,st for.26 rows

row 50: (k1 stitch in red, 1 stitch in white)...rep across.

row 51: k across in white.

row 52-77: Work even for 26 rows.

row 78: (k1 stitch in red, 1stitch in white)....rep aross.

row 79: k across in white.

row 80-83: st,st for 4 rows.

Cast off.

Ruffles

In each loop of rib row.

Pick up and knit 60 st across each rib row.

row 1: (sl 1,k1,psso,yo) rep across.

row 2: p across.

row 3: (sl 1, k1, psso, yo) rep across.

row 4: p across.

row 5: (sl 1,k1,psso,yo) rep across.

row 6: p across.

Cast off.

Sew up back seam of dress and ruffles.

Flower

In red

using size 5 hook

ch5, sl st to join.

ch2,(sc,2dc,sc) in loop. 4 times.

sl st to join.

Attach to dress at waist.

Sleeves (make 2)

Cast on 24sts,

row 1-2: st st for 2 rows.

row 3: (sl 1, k1, psso, yo) rep across,

row 4: p across,

Rep rows 3 and 4, 1 more time.

row 7: k2tog across.

row 8: p across.

row 9: (k1 in red, k1 in white) rep across.

row 10: p across in white.

row 11: inc 1st at each end of every 2nd row until 21 sts remain.

next: Work 3 rows in st,st.

next: Cast off 3sts at beg of next 2 rows.

next: k2tog at each end of every alt row until 5 sts remain.

Thread yarn through last 5sts and draw up tight.

Tie off.

Sew up seams

Attach to dress.

Knit native american #1



2 3/4 needles...metric.(2 US)..(12 UK)...Patons astra

In yellow

Cast on 26sts.

row 1: k1,p1 across.

Armholes.

row 2: K6, cast off 4 sts, K8, cast off 4sts, K4

row 4: P5, cast on 4sts, P8, cast on 4sts, P5.

row 5-8: Work in st,st for 4 rows.

row 9: (k1, k2tog,) rep across

row 10: p across.

row 11-16: Work even for 6 rows.

row 17: Inc 1st in every 2nd st across.

row 18: Inc 1st in every 5th st across.

row 19-48: Work even in stst for 30 rows

row 49: work 1 row white.

row 50: (p1 stitch blue, p1 stitch red) rep across.

row 51: work 1 row white.

Change to yellow.

row 52: Work 3 rows even in knit.

Cast off.

Attach yellow to top neck edge, (wrong side facing).

Pick up and knit 36sts.

row 1: P across.

row 2: (k1, inc 1 st in next st.) rep across.

row 3: p across.

row 4: (k1, inc 1 st in next st) rep across.

row 5: p across.

row 6-12: Work in st,st for 7 rows.

row 13: Work 1 row in white.

row 14: (p1 in blue, p1 in red.) rep across.

row 15: k 1 row in white.

Change to yellow.

row 16: k 3 rows.

row 17: p 1 row.

row 18: (k4, inc1st in next st) rep across.

row 19-23: Work even in st,st for 5 rows.

row 24: (k5, inc 1st in next st) rep across.

row 25-28: Work in st,st for 4 rows.

row 29-30: p2 rows.

Cast off.

Add fringe using latch hook technique on bottom hem/cape hem.

and rib row on cape.

In white

size 3 hook

Working in 36 loops of neck edge.

sc in each loop across. Tie off.

Sew up back seams.

Head band

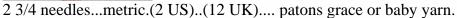
using 1 strand of red/blue and white

braid until 6 inches long.

join to form a circle that fits dolls head leaving strand of braid to hang down

Knit country dress and jacket





In white

Cast on 26sts.

next: k1,p1 across.

Armholes.

row 1: K6, cast off 4 sts, K8, cast off 4sts, K4

row 4: P5, cast on 4sts, P8, cast on 4sts, P5.

row 5-8: Work in st,st for 4 rows

row 9: (k1, k2tog,) rep across

row 10: p across.

row 11-16: Work even for 6 rows.

Change to blue.

row 17: Inc 1st in every st across.

row 18-29: Work even in st,st for 12 rows

row 30: Inc 1st in every st across.

row 31: p across

row 32-51: Work even in st,st for 20 rows

Sew up back seam.

Bodice bow (size 4 hook)

Attach blue with sl,st, at back on top row.

ch40, Tie off.

Do the same on the other side.

Weave in and out of sts around to centre front.

Tie in bow.

Jacket

In blue

Cast on 45sts.

row 1-2: K for 2 rows.

Change to white

row 3-22: Work even for 20 rows

Divide

row 23: K 10, turn,

row 24: Work even for 8 rows

Cast off.

Back

Attach yarn,

Work 2 rows in white, on 25sts,

Work until same length as front. Cast off.

Work other front the match 1st front reversing shaping.

Sew up shoulder seams.

Sleeves (make 2)

In blue

Cast on 16sts.

row 1-2: k 2 rows.

Change to white.

row 3-14: Work in st,st for 12 rows

Cast off.

Attach sleeves to body.

Front edging (in blue)

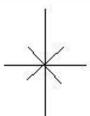
Pick up and k 18sts up left front, 10 across back, 18 down right front.

K 1 rows,

Cast off.

In blue

Work a snowflake design on jacket fronts.



Knit Pants and Vest



2 3/4 mm needles...metric.(2 US)..(12 UK).... Patons astra yarn

Pants

Cast on 24sts.

<u>row 1-2:</u> k1,p1, rib for 2 rows.

row 3: Inc 6sts evenly across next row. (30sts)

row 4-12: Work in st,st for 9 rows.

Divide for legs

row 13-24: st,st on 15 stitches for 12 rows

row 25: k2tog each end of row

<u>row 26-38:</u> st,st for 12 rows

row 39: k2tog each end of row

row 40-: st,st for 15 rows

Cast off.

Work other leg the same.

Sew up seams.

Star design

work on front of both legs



Vest

Cast on 30sts.

Work entire piece in k1,p1 rib,

row 1-12: Work for 12 rows

row 13: Work 8, cast off 3, work 10, cast off 3, work 6.

row 14: p2tog, work 5, cast on 9, work 10, cast on 9, work 5, k2tog.

row 15: k2tog, rib across, work last 2tog,

row 16: work 1st and last 2ststog,

Cast off.

Attach velcro to fasten.

Fur trimmed jacket and dress.



2 3/4 needles...metric.(2 US)...(12 UK).... patons astra

Dress

In color A (white)

Cast on 26sts,

row 1-2: k1,p1 rib for 2 rows.

row 3: K6, cast off 4 sts, K8, cast off 4sts, K4

row 4: P5, cast on 4sts, P8, cast on 4sts, P5.

row 5-10: Work in stocking stitch for 6 rows.

<u>row 11-16:</u> k1, p1 rib for 6 rows

row 17-34: Work in stocking stitch for 18 rows

row 35: (k2 in color **A**, k2 in color **B**)..rep across.

row 36: (p2 in color **A**, p2 in color **B**)..rep across.

row 37: (k2 in color **B**, k2 in color **A**)..rep across.

row 38: (p2 in color **B**, p2 in color **A**)..rep across.

row 39-40: st,st for 2 rows in color A.

row 41-44: k for 4 rows in color A.

Cast off.

Sew up back seam up to waist, attach velcro or snap to fasten

Jacket

Cast on 36sts

Work in k for 2 rows.

Block pattern

row 1: (k2 in color A, k2 in color B)..rep across.

row 2: (p2 in color A, p2 in color B)..rep across.

row 3: (k2 in color B, k2 in color A)..rep across.

row 4: (p2 in color B, p2 in color A)..rep across.

Work in st st for 14 rows

9/18/9

row 19: k9,

row 20: p9

Rep rows 19 and 20, 3 times

Cast off

Attach yarn to next stitch on needle.

row 27: k 18

row 28: p 18.

rep rows 27 and 28, 3 times

Cast off

Attach yarn to next stitch on needle

row 35: k9

row 36: p9

Rep rows 35 and 36, 3 times

Cast off

Sew up 5 stitches from fronts to 5 stitches from backs for shoulder seams

Sleeves

Cast on 12sts

row 1-2: k1, p1 for 2 rows

row 3-10: st,st for 8 rows

row 11: inc 1 stitch each end of row

row 12: p across

row 13-22: st,st for 10 rows

Cast off.

Sew up sleeve seams and attach to body

Front bands.

Pick up and knit 24sts down right front.

k for 1 more row.

Cast off.

Work left front the same.

Hood.

Pick up and knit 6sts across top left front, 10sts across back,

6sts across top right front.

row 2: P across.

Work in stocking st for 2 1/2 inches.

Cast off.

Using Phentex Boa

Pick up and knit 25sts around front off hood.

K for 1 more row

Cast off.

Attach velcro to front of jacket to fasten.

Attach buttons if desired to decorate

Bikini



Patons astra 2 3/4 needles

Top

Cast on 26sts.

row 1-2: k1,p1, rib for 2 rows.

row 3-4: Cast off 8sts at beginning of next 2 rows.

row 5: k5 turn

row 6: p5

row 7: k3, k2tog

row 8: p4

row 9: k2, k2tog

row 10: p2tog, p1

row 11: K2tog, sl last st onto crochet hook, ch20, tie off.

Attach yarn to remaining 6sts, and work as for first 6sts reversing all shaping

Attach velcro or snap to back to fasten

Bottom

Cast on 13sts.

row 1-2: K1,P1 for 2 rows.

row 3: K2tog, K to end, K2tog.

row 4: P2tog, P to end, P2tog.

row 5: rep row 1

row 6: rep row 2.

row 7-16: st st for 10 rows.

row 17-20: Inc 1 st each end of every alt row until 13sts remain,

row 21-22: K1,P1, for 2 rows.

Cast off.

Sew up seams.

Knit basic coat



Barbiebasi

2 3/4 mm needles...metric.(2 US)...(12 UK).... patons astra

Cast on 22sts

row 1-2: Work in garter st for 2 rows.

row 3-24: Work even in st,st for 22 rows

row 25-28: Cast on 5sts beg of next 4 rows.

row 29-34: Work even in st,st for 6 rows.

Divide for fronts.

row 35: k 19, cast off 6, k 17

row 36: p18 turn, leave remaining sts on holder or join another strand of

yarn and work both fronts at the same time reversing shaping.

row 37-38: cast on 4sts at beginning of next 2 rows

row 39: p to last 2sts, k2

row 40: k across

row 41: p to last 2sts, k2

Rep rows 40 and 41, 1 times

row 44: cast off 5sts at sleeve edge on next 2 alt rows. work the k2 at front edge on purl rows

row 45-64: rep rows 40 and 41 for 22 rows.

row 65-68: work 4 rows in garter

Cast off.

Sew up seams

Collar

Pick up and k 18 stitches around neck edge

k for 2 rows

Cast off

Attach velcro or snaps to fasten

Coat



Barbiebas

2 3/4 mm needles...metric.(2 US)..(12 UK).... patons grace or baby yarn.

Cast on 14sts,

row 1-2: k1 p1 rib for 2 rows

row 3: inc 8 stitches evenly across

<u>row 4:</u> k2, p to last 2sts, k2

Rep rows 3 and 4, 3 times (44sts)

row 11: k7, slip 10sts on holder for sleeve, cast on 2, k12, slip 10sts on holder for sleeve,

cast on 2, k7

row 12: k2, p to last 2sts, k2

row 13: k across

row 14: k2, p to last 2sts, k2

Rep rows 13 and 14, 2 time row 19: inc 1 stitch in every 2nd stitch across

row 20: k2, p to last 2sts, k2

<u>row 21-49:</u> Rep rows 13 and 14, 14 time

row 50-53: k for 4 rows

Cast off

Sleeves

row 1-2: Place stitches from holder onto needle, cast on 1 stitches beginning of next 2 rows

row 3-18: st,st for 16 rows

row 19-20: k for 2 rows

Cast off

Work other sleeve the same

Attach velcro or snaps to fasten

Knit underwear and socks



2 3/4 needles...baby yarn or patons grace.

Socks

Cast on 8sts

row 1-4: Work in k1, p1 rib for 4 rows, or until desired length.

row 5-14: Work even in st,st for 10 rows.

Leaving a long strand of yarn, cut thread

weave through sts on needle and draw tight,

Sew up seam.

Underwear

Cast on 13sts.

row 1-2: K1,P1 for 2 rows.

row 3: K2tog, K to end, K2tog.

<u>row 4:</u> P2tog, P to end, P2tog.

row 5: rep row 1

row 6: rep row 2.

row 7-16: st st for 10 rows.

row 17-20: Inc 1 st each end of every alt row until 13sts remain,

row 21-22: K1,P1, for 2 rows.

Cast off.

Sew up seams.

Barbiebas

Barbiebasics